# Surface Mount Yellow LED 1.6mm × 0.8mm





### **Features**

- 1.6mm × 0.8mm SMT LED, 0.7mm Thickness
- · Wide Viewing Angle
- · Ideal for Backlight and Indicator

### RoHS Compliant

### **Applications**

- · Automotive: backlighting in dashboard and switch
- · Telecommunication: indicator and backlighting in telephone and fax
- Flat backlight for LCD switch and symbol

### **Device Selection**

С	Lens Colour		
Material	Emitted Colour	Lens Colour	
InGaAIP	Yellow	Water Clear	

### Absolute Maximum Ratings at TA = 25°C

Parameter	Symbol	Values	Unit
Power Dissipation	Po	65	mW
Forward Current	lF	25	mA
Peak Forward Current*	lfp	100	mA
Reverse Voltage	VR	5	V
Operating Temperature	Topr	-40 to +85	°C
Storage Temperature	Tstg	-40 to +85	°C

### Note:

### Electrical / Optical Characteristics at T<sub>A</sub> = 25°C

Parameter	Symbol	Min.	Тур.	Max.	Unit	Test Conditions
Forward Voltage	VF	1.8	-	2.4	V	IF = 20mA
Reverse Current	lr	-	-	10	μA	V <sub>R</sub> =5V
Dominate Wavelength	λD	586	-	594	nm	IF = 20mA
Luminous Intensity	lv	295	-	650	mcd	IF = 20mA
Viewing Angle	201/2	-	120	-	Deg.	IF = 20mA

#### Remarks

If special sorting is required (e.g. binning based on forward voltage, luminous intensity, or chromaticity), the typical accuracy of the sorting process is as follows:

1. Wavelength: ±1nm

Luminous Intensity: ±15%
 Forward Voltage: ±0.1V

Newark.com/multicomp-pro Farnell.com/multicomp-pro Element14.com/multicomp-pro

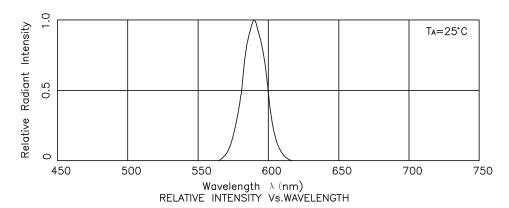


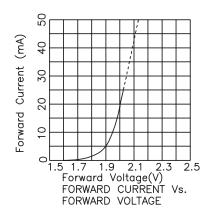
<sup>\*</sup>Pulse width ≤0.1ms, Duty cycle ≤1/10

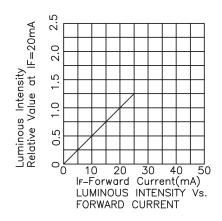
# Surface Mount Yellow LED 1.6mm × 0.8mm

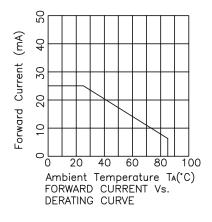
### multicomp PRO

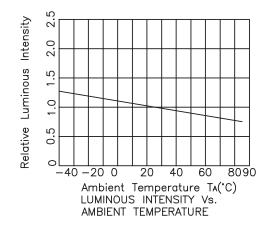
### Typical Electrical / Optical Characteristics Curves

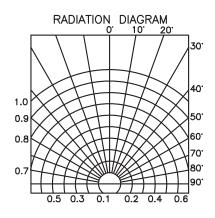












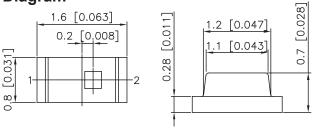
Newark.com/multicomp-pro Farnell.com/multicomp-pro Element14.com/multicomp-pro



## Surface Mount Yellow LED 1.6mm × 0.8mm

## multicomp PRO

### Diagram



0.3 [0.012] 0.3 [0.012]

1 0

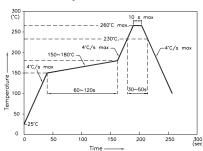
POLARITY MARK

Dimensions: Millimetres (Inches)

Tolerance is ±0.15mm

### **Soldering Profile**


Reflow Soldering Profile For Lead-free SMT Process.



#### **Notes**

- 1. We recommend the reflow temperature 245°C. (±5°C) The maximum soldering temperature should be limited to 260°C.
- 2. Don't cause stress to epoxy resin while it is exposed to high temperature.
- 3. Number of reflow process shall be 2 times or less.

### Recommended soldering pattern



**Dimensions: Millimetres** 

### **Part Number Table**

Description	Part Number	
Surface Mount LED, Yellow, 2.4V, 650mcd, 594nm	MP001248	

Important Notice: This data sheet and its contents (the "Information") belong to the members of the AVNET group of companies (the "Group") or are licensed to it. No licence is granted for the use of it other than for information purposes in connection with the products to which it relates. No licence of any intellectual property rights is granted. The Information is subject to change without notice and replaces all data sheets previously supplied. The Information supplied is believed to be accurate but the Group assumes no responsibility for its accuracy or completeness, any error in or omission from it or for any use made of it. Users of this data sheet should check for themselves the Information and the suitability of the products for their purpose and not make any assumptions based on information included or omitted. Liability for loss or damage resulting from any reliance on the Information or use of it (including liability resulting from negligence or where the Group was aware of the possibility of such loss or damage arising) is excluded. This will not operate to limit or restrict the Group's liability for death or personal injury resulting from its negligence. Multicomp Pro is the registered trademark of Premier Farnell Limited 2019.

Newark.com/multicomp-pro Farnell.com/multicomp-pro Element14.com/multicomp-pro

